

ZXSe Range

Analogue addressable fire alarm control panel

The ZXSe range of analogue addressable fire alarm control panels have been designed and constructed around proven and reliable microprocessor technology. This simple approach has produced a modular, scalable fire alarm platform suitable for protecting all types of premises.

Supporting a total of five industry leading protocols, Apollo, Hochiki ESP, Morley-IAS and System Sensor, allows fire detection devices to be independently selected based on performance or aesthetic appeal.

Panel Features

The ZXSe range of intelligent fire alarm control panels has been designed to assist with the normal operation of a fire detection system. Standard weekly testing is available through a simple menu structure allowing selection of the zones to be tested either with or without activation of the output relays or sounders.

Additionally, the status of individual devices can be analysed to determine whether cleaning or replacement is required.

As the installation grows the ZXSe panel can expand with the building or site by adding additional devices, loop cards, printers or repeater panels. Additionally, further ZXSe panels can be networked together allowing an even bigger system to be created.

Remote (or local) printers can easily be connected to provide a paper copy of events as and when they occur or provide a historical record.





KEY FEATURES

- Multi-protocol
- Modular concept
- Simple, robust design to EN54 Parts 2 & 4 • Intuitive to use
- Easy to maintain
- Easy to expand
- Easy to network
- Easy to install
- Easy to configure
- All major device manufacturers devices supported
- Optional, local or remote printers



ZXSe specifications

Software Features

The initial installation of the system is aided by sophisticated features like AUTOLEARN. An internal routine that will automatically detect all the devices on the detection and peripheral loops saving valuable commissioning time.

An off-line Windows™ configuration tool is included to further enhance the process, making text entry and specific, complex device programming easier. Complex cause and effect programming is simplified through a clearly designed user interface. Once completed

the configuration of the panel can be saved for future reference. Enhanced features allow the complete archiving of the control panel history log.

- Event logic facilitates complex cross-panel programming
- Auto-learn facility allows rapid and accurate commissioning of devices
- Windows[™] configuration tool allows off-site programming
- Facility to print history and event logs

Networking Features

The Morley-IAS network is a unique, robust protocol that can be used over long distances, and utilise many different types of fire resistant cabling. All versions of the ZXSe range can be connected together creating a network of up to 99 control panels. The flexible network can be configured in two ways:

- Shared Zone System Each networked control panel shares information
- Report & Control System For multiple building sites where information is presented at the local and master panels only
- A compliant fault tolerant network can be created using the additional, optional Hi-485 network card
- 99 panel network allows systems in excess of 60,000 devices to be managed

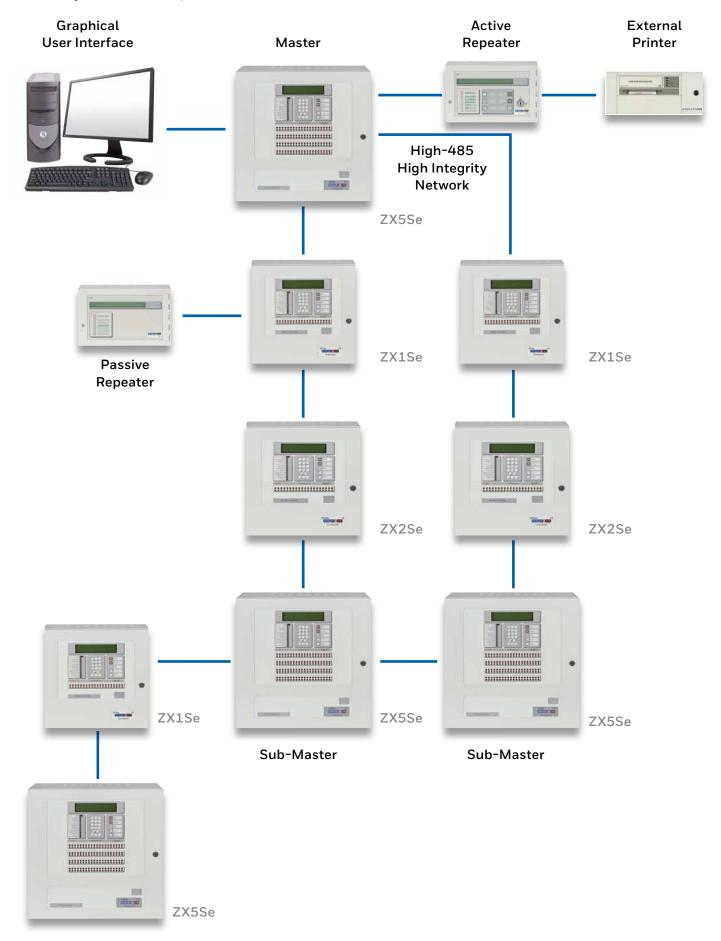
User Interface

A quick glance enables users to assess the condition of the fire alarm system. Alarm and Fault conditions are highlighted by LEDs and supported by enhanced text descriptions on the LCD display. Clearly labelled buttons allow users to quickly manipulate the system providing both audible and tactile feedback of successful operations.

The panel has 3 access levels. Level 1 is unprotected and allows basic user functions. Level 2 is passcode protected and allows more advanced user functions. Level 3 is protected by a different passcode and allows programming functions.

- 4x40 Character LCD alphanumeric display with back-light
- Up to 200 zone LEDs (by special request)
- Up to 10 individual level 2 user access codes
- Optional lockable glass door provides added security/protection

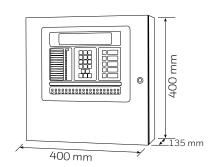
ZXSe system example

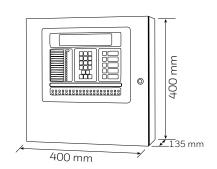


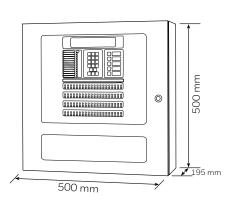
ZXSe specifications

TECHNICAL SPECIFICATIONS

MECHANICAL SPECIFICATIONS	ZX1SE	ZX2SE	ZX5SE
DIMENSIONS (MM)	400 x 400 x 135 (H x W x D)	400 x 400 x 135 (H x W x D)	500 x 500 x 195 (H x W x D)
WEIGHT (WITHOUT BATTERIES)	10 kg	10 kg	20 kg
COLOUR	RAL 9002 - Grey White	RAL 9002 - Grey White	RAL 9002 - Grey White
ENVIRONMENTAL OPERATING LIMITS: TEMPERATURE HUMIDITY	0°C to + 40°C 85% non-condensing (max)	0°C to + 40°C 85% non-condensing (max)	0°C to + 40°C 85% non-condensing (max)
CONSTRUCTION	Sheet steel painted, sealed to IP30		
CABLE ENTRY	14 x 20mm knock-outs in top of 2 x 20mm knock-outs in bottom		24 x 20mm knock-outs top 24 x 20mm knock-outs bottom







* not drawn to scale

ELECTRICAL SPECIFICATIONS	ZX1SE	ZX2SE	ZX5SE
OPERATING VOLTAGE	230V AC 50Hz (+10%,-15%)	230V AC 50Hz (+10%,-15%)	230V AC 50Hz (+10%,-15%)
MAXIMUM PSU RATING	4.2A total, comprised of 2.5A min @ 25V (panel and loop supply) 1.75A min charger current		8.6A total, comprised of 2.25A min @ 25V (panel supply) 2.5A min @ 35V (loop supply) 1.66A min @ 12V (printer supply) 2.2A min charger current
LOOP LOAD	460mA maximum	460mA per loop maximum	460mA per loop maximum
STAND-BY BATTERIES: MINIMUM CAPACITY MAXIMUM CAPACITY	2 x 12V 7Ah 2 x 12V 12Ah	2 x 12V 7Ah 2 x 12V 12Ah	2 x 12V 7Ah 2 x 12V 12Ah
PANEL DESIGNED TO MEET EN54-4 CHARGING REQUIREMENTS FOR LARGER BATTERIES IF REQUIRED	up to max 38Ah²	up to max 38Ah²	up to max 38Ah ²⁸³

Notes

- $1\, {\hbox{Multiple sensor protocols cannot be used in the panel simultaneously.}}\, \hbox{However, different panels on the same network can support different protocols}$
- 2 Separate battery box required
- $3\ Please\ contact\ your\ local\ business\ manager\ if\ there\ is\ a\ requirement\ to\ charge\ batteries\ >\ 38Ah$

ZXSe specifications

HARDWARE FEATURES

	ZX1SE	ZX2SE	ZX5SE
ZONES	200 (max)	200 (max)	200 (max)
LED TYPE ZONAL INDICATORS FIRE/FAULT/ TEXT/DISABLED	20	20	20 (Up to 200 available on special request)
INTERNAL SOUNDER	Yes	Yes	Yes
USER CONTROLS	Sound Alarms, Silence/Resound, Mute Buzzer, Accept, System Reset		
PROGRAMMING CONTROLS	Alphanumeric multi-level keypad		
LED TYPE GENERAL PANEL STATUS INDICATORS	FIRE, FAULT, Acknowledged, Disablement, Test, Sounder Fault, Delayed Mode, Relays Disabled, Earth Fault, System/CPU Fault, Sounders Disabled, Alarms Silenced, Supply Fault, Power		
SERIAL INTERFACE	2 serial ports with connections for plug-in communication cards	or optional RS485 or RS232	3 serial ports with connections for optional RS485 or RS232 plug-in communication cards
AUXILIARY RELAYS	rated at 24V AC/DC, 1A, 0.6 PF maximum and 1 program voltage free, cl outputs contact		EN54 format at 1 fault relay and 1 programmable relay voltage free, changeover outputs contacts rated at 24V AC/DC, 1A, 0.6 pF maximum
SOUNDER OUTPUTS	2 programmable outputs. Open maximum per output (Maximum total load 1.3A)	and short circuit monitoring. 1A	4 Programmable outputs. Open and short circuit monitoring. 1A maximum per output (Maximum total load 1.3A)

Protocol Devices

Each panel is capable of supporting Apollo (Xplorer, XP95 & Discovery), Hochiki ESP, Morley-IAS and System Sensor protocol devices.

ZX1Se Loop Capacity: 1 loop 460mA maximum

ZX2Se Loop Capacity: 1 or 2 loops 460mA per loop maximum

ZX5Se Loop Capacity: 1 to 5 loops 460mA per loop maximum



ZXSe part numbers

PART NUMBERS - PANELS

722-001-301	ZX1Se Fire Alarm Control Panel
720-001-301	ZX2Se Fire Alarm Control Panel
721-001-301	ZX5Se Fire Alarm Control Panel

722-002-301	ZX1Se Single Loop Control Panel complete with stainless steel door and bezel.
720-002-301	ZX2Se 1-2 Loop Control Panel complete with stainless steel door and bezel.
721-002-301	ZX5Se 1-5 Loop Control Panel complete with stainless steel door and bezel.

PART NUMBERS - ACCESSORIES

TART NOME	ERS ACCESSORIES
795-066-100	Apollo XP95 & Discovery Loop Driver Card 460mA
795-048	Apollo S90 Loop Driver Card
795-058-105	Hochiki ESP Loop Driver Card 460mA
795-068-100	System Sensor Loop Driver Card 460mA
795-072-100	Morley-IAS Loop Driver Card 460mA
795-005	RS232 Communication Card
795-004-001	RS485 Communication Card
795-077-020	20 Zone LED Display Indicator Card
795-077-060	60 Zone LED Display Indicator Card
795-051-001	Internal Printer
797-061	ZX1Se Bezel Kit
797-063	ZX1Se Glass Door Kit
797-061	ZX2Se Bezel Kit
797-063	ZX2Se Glass Door Kit
797-062	ZX5Se Bezel Kit
797-064	ZX5Se Glass Door Kit
020-891	USB Isolated Upload/Download Lead
797-077	ZX1SE/ZX2SE Battery Box
797-078	ZX5SE Battery Box

795-014	4 Way Programmable Relay Module, PCB Only
795-015	4 Way Programmable Sounder Module, PCB Only
795-029	8 Way Programmable Input Module, PCB Only
795-038-001	Hi-485 Communication Module, PCB Only
795-065	40 Way Programmable Mimic Interface Module, PCB Only
709-601-001	ZXr-A Active Repeater. LCD, System Status Indicators and User Controls for Silence, Reset, Mute and Evacuate All Activated by a Key Switch
709-701-001	ZXr-P Passive Repeater. LCD and System Status Indicators
020-600-002	Bezel Kit for ZXr Series Repeaters
795-060-002	External Remote Printer Module
795-057	MODBUS Interface Unit
795-067-001	Paging System Interface Module. Suitable for SCOPE, ASCOM/TELENOVA

Fire System Compatibility

Morley-IAS is fully committed to offering practical solutions and supporting products that enhance your buildings control systems.

For further details on these or any other Morley-IAS products please contact your local distributor, Morley-IAS Business Manager or via our contact details found below. Morley-IAS - Providing a control panel solution, for fire industry professionals, committed to supporting our device partners.*

For more information

www.morley-ias.co.uk

Honeywell Morley IAS

140 Waterside Road, Hamilton Industrial Estate, Leicester. LE5 1TN

T: +44 (0) 203 409 1779 E: sales@morleyias.co.uk *Please contact us for full compatibility details of supported third party devices.

Every care has been taken in the preparation of this datasheet but no liability can be accepted for the use of the information therein. Design features may be changed or amended without prior notice.

doc.HMIAS-ZXSE | Rev 04 | 09/19 © 2019 Honeywell International Inc.

